

Disclaimer



This presentation contains forward-looking statements and forward-looking information (collectively referred to as "forward-looking statements") within the meaning of applicable Canadian securities legislation and the United States Private Securities Legislation Reform Act of 1995, Section 27A of the Securities Act and 21E of the U.S. Securities Exchange Act of 1934, as amended, which may not be based on historical fact, including without limitation, statements regarding our expectations in respect to future financial position, business strategy, future production, reserve potential, exploration drilling, exploitation activities, events or developments that we expect to take place in the future, projected costs and plans and objectives. All information contained in this presentation, other than statements of current and historical fact, is forward-looking information. Often, but not always, forward-looking information can be identified by the use of words such as "believes," "may," "plan," "will," "estimate," "scheduled," "continue," "anticipates," "intends," "expects," "aim" and similar expressions. All of the forward-looking information in this presentation is qualified by this cautionary note.

All statements in this presentation, other than statements of historical facts, that address estimated mineral resource and reserve quantities, grades and contained metal, and possible future mining, exploration and development activities, are forward-looking statements. Although Taseko Mines Limited ("Taseko") believes the expectations expressed in such forward-looking statements are based on reasonable assumptions, such statements should not be in any way construed as guarantees of future performance and actual results or developments may differ materially from those in the forward-looking statements. Factors that could cause actual results to differ materially from those in forward-looking statements include market prices for metals, the conclusions of detailed feasibility and technical analyses, lower than expected grades and quantities of resources, mining rates and recovery rates and the lack of availability of necessary capital, which may not be available to Taseko on terms acceptable to it or at all. Taseko is subject to the specific risks inherent in the mining business as well as general economic and business conditions. For more information on Taseko, investors should review Taseko's annual Form 40-F filing with the United States Securities and Exchange Commission at www.sec.gov and its Canadian securities filings that are available at www.sedar.com.

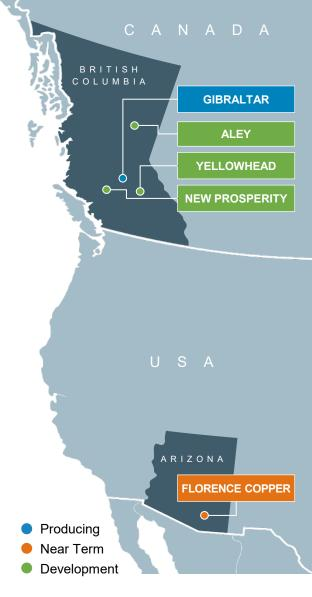
This presentation contains unaudited "non-IFRS" financial measures, including Adjusted EBITDA and net debt. The non-IFRS financial measures contained in this presentation are not measures of financial performance calculated in accordance with generally accepted accounting principles in the United States ("GAAP") or international financial reporting standards ("IFRS") and should not be considered as replacements or alternatives to net income or loss, cash flow from operations or other measures of operating performance or liquidity. Non-IFRS measures should be viewed in addition to, and not as substitute for, analysis of Taseko's results reported in accordance with IFRS or otherwise. Notwithstanding these limitations, and in conjunction with other accounting and financial information available, Taseko's management considers the non-IFRS financial measures contained in this presentation to be reasonable indicators for comparisons between Taseko and Taseko's principal competitors in the market. These non-IFRS measures are used by market participants for comparative analysis, albeit with certain limitations, of the results of businesses in the sector and as indicators of Taseko's capacity to generate cash flow. Nevertheless, non-IFRS financial measures do not have any standardized meaning and therefore may not be comparable to similar measures presented by other companies.

Taseko – Investment Highlights



Building a Multi-Asset, North American Copper Producer





Capital Structure & Coverage



Share Price	C\$1.85
52 Week High / Low	C\$2.53 / US\$1.15
Listed	TSX:TKO / NYSE:TGB/LSE:TKO
Shares Outstanding*	288M
Market Capitalization	C\$530M
Cash & Equivalents*	C\$102M
Revolving Credit Facility	US\$50M

2026 Notes					
Principal Amount	US\$400 million	Coupon	7.0%		
Maturity	5 years (February 2026)	Issuer Ratings	Moody's / S&P / Fitch : B3 / B - / B -; Outlooks : Stable / Stable / Stable		
Optional Redemption	Non-callable for 2 years, then callable at par plus 50% of the coupon, declining ratably thereafter to par in year 5. Special Redemption Feature: The Issuer may redeem 10% of the principal at a price equal to 103% of the principal amount of the notes (plus accrued and unpaid interest) during the 2-year non-call period.				
Use of Proceeds	To redeem the existing Senior Secured Notes due 2022, for capital expenditures at the Florence Copper Project and the Gibraltar mine, working capital and general corporate purposes and to pay fees in connection therewith.				

Analyst Coverage	Target Price & Recommendation			
вмо 😂	Buy	C\$2.75 (+50%)	May '23	
cg /Canaccord Genuity	Buy	C\$3.70 (+100%)	May '23	
CANTOR Ditagorald	Buy	C\$2.50 (+35%)	May '23	
PARADIGM CAPPITAL	Buy	C\$3.00 (+60%)	Apr '23	
NATIONAL BANK	Hold	C\$2.50 (+35%)	May '23	
Scotia Capital	Hold	C\$2.50 (+35%)	May '23	
Newcrest	Buy	C\$3.00 (+60%)	May '23	
STIFEL GMP	Buy	C\$3.80 (+105%)	May '23	
Panmure Gordon	Buy	C\$3.50 (+90%)	May '23	

Major Shareholders	% Holding
Taseko Mgmt/Board	3.4%
Dimensional	2.6%
Diamond Hill	2.4%
Global X ETF	2.4%
iShares Infrastructure ETF	2.4%
Connor, Clark & Lunn	2.2%
Valuestone	2.1%



Copper Price Outlook



2022 copper price volatility driven by:

- Concerns about global economy
- Chinese economic data / Covid lockdowns
- Rising interest rates
- US\$ strength



Favourable long-term supply-demand dynamics:

- Maturing global supply base and lack of project pipeline, with projects having long lead times
- Ongoing supply disruptions and social challenges in Latin America
- Growth in metals demand required for clean energy technologies
- Looming supply deficits
- Low global stockpiles of copper

Copper Price Outlook



Highlights from S&P Global Copper Study (July 2022)

- Copper the "metal of electrification" is essential to all energy transition plans
- Copper market would need to grow from 25 million metric tonnes (MMt) today to ~50 MMt by 2035 to achieve 'netzero' by 2050, a record-high level that will need to be sustained through 2050
- Potential supply-demand gap is expected to be very large as the transition proceeds
- Substitution and recycling will not be enough to meet the demands of electric vehicles (EVs), power infrastructure, and renewable generation
- Inless massive new supply comes online in a timely way, the global goal of Net-Zero Emissions by 2050 will be short-circuited and remain out of reach



The Future of Copper

Will the looming supply gap short-circuit the energy transition?

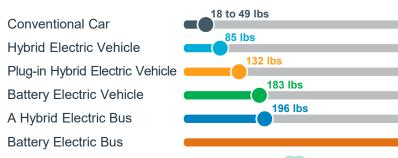


Electric Vehicles – A Rapidly Emerging Market



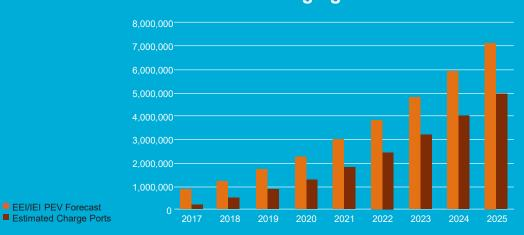
- Copper is used throughout electric vehicles, charging stations and supporting infrastructure because of the metal's durability, high conductivity and efficiency
- The increase in the electric vehicles market will significantly impact copper, with demand for the metal due to electric vehicles expected to increase by 1.7Mt by 2027
- As the world continues to move toward a sustainable and energy efficient future, copper has a major role to play, with the metal used to increase the efficiency of numerous electrical technology, from motors and transformers to solar and wind energy systems
- Copper is 100% recyclable and can be used and reused without losing its important engineering qualities

Copper is Essential to Electric Vehicle Technology





PEV Stock and Charging Infrastructure Needed





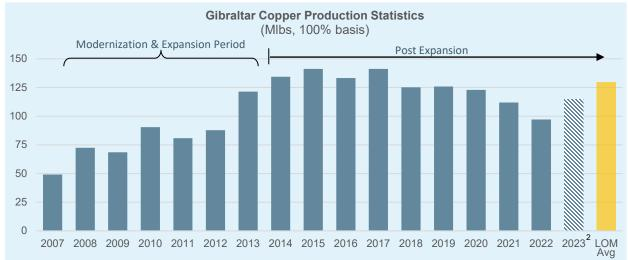
Gibraltar Copper Mine - Large-Scale, Steady-State Mine



Value Creation

- Acquired Gibraltar in 1999 for \$1
- Restarted the mine in 2004
- **>** Between 2006 and 2013, invested C\$800 million to expand and modernize the mine to 85,000 tons per day
- In 2010, sold 25% of the mine for C\$187 million to a Japanese consortium (Sojitz, Dowa & Furukawa)
- Operating steady-state at expanded capacity since 2014
- Current NPV8 after-tax estimated at C\$1.3 billion¹ (87.5% basis)
- In March 2023, Taseko acquired 12.5% back from Sojitz to increase interest in mine to 87.5%
- One of the industry leaders in Health & Safety and Environmental:
 - John Ash Award for 2014, 2015, 2016, 2018, 2020 & 2021 (1M hours worked with lowest injury frequency rate in BC)
 - MABC and the Province of BC Mining & Sustainability Award
 - September 2020 Jake McDonald Annual Award for Metal Mine Reclamation from the British Columbia Technical and Research Committee on Reclamation





Gibraltar Mine – Cash Flow Growth from Stable Mining Operation



Leverage to copper has resulted in strong earnings growth and cash flow generation

- Gibraltar is a foundation of stable cash flow for the Company throughout the copper price cycle
- Taseko has maintained positive operating cash flow throughout extended periods of weak copper prices through stringent cost management practices
- Many input costs are correlated with the copper price (i.e. Oil, shipping rates, C\$:US\$ exchange rate) serving as a natural hedge
 - Increased diesel and steel costs added ~US\$0.30/lb to C1 costs in 2022
- Cash flow highly sensitive to copper price US\$0.25/lb increase in copper price equates to a ~US\$28M increase in cash flow
- Well positioned for production growth in 2023

Recent Results

- Q1/23 Adj. EBITDA of \$36 million from sales of 27* million pounds of copper
- 2022 copper production of 97* million pounds impacted by lowerthan-average copper grades
- Increased grades expected to drive 2023 production higher with less quarterly production variability



		Operating M	argin²	
		\$2.20	C1 Cash Costs (US\$/lb) \$2.00	\$1.80
	\$3.50	\$190	\$220	\$250
(ql/\$S	\$4.00	\$270	\$300	\$330
ce (U	\$4.50	\$340	\$370	\$400
Copper Price (US\$/lb)	\$5.00	\$420	\$450	\$470
Сорк	\$5.50	\$490	\$520	\$550

⁽¹⁾ Q2-Q4 2023 is based on the average quarterly production needed to achieve annual production guidance.

⁽²⁾ C\$, millions. Based on LoM average attributable production of 114M lbs copper and 1.3 C\$/US\$ FX rate.



Florence Copper Project – A Near Term, Low Cost Copper Project



Project Highlights

- Over US\$135 million was spent on the project by former owners (Conoco, Magma Copper, BHP Copper)
- Taseko has invested a further \$165M since 2014, including US\$25M to build the PTF
- All major power, transportation, road and rail infrastructure are in place
- Once complete, Florence will be one of the greenest sources of copper in the US

Project Economics¹

- 43-101 Technical Report (March 30, 2023) details:
 - A 22-year mine life
 - Annual production capacity of 85 million pounds (~40k metric tonnes)
 - Estimated US\$232M of capital costs remaining
 - After-tax NPV(8%) of US\$930 million
 - After-tax IRR of 47% and a 2.6 year payback
 - LOM Operating Costs (C1) of US\$1.11/lb



LOCATION

Central Arizona near the town of Florence

MINE TYPE

Annual Copper Production Capacity – 85 million pounds

MINE OWNERSHIP 100%

MINE LIFE
22 Years

MINERAL RESERVES¹

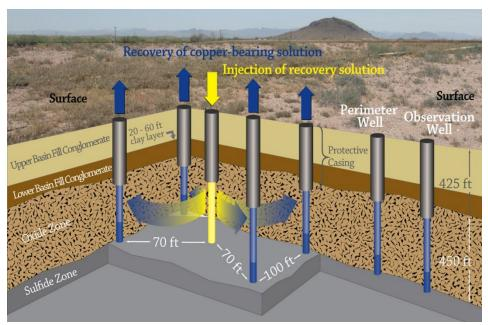
320 million tons grading 0.36% Cu

Total life of mine production of 1.5 billion pounds of copper

In-Situ Copper Recovery ("ISCR")



How does in-situ copper recovery work?



24 April 2019

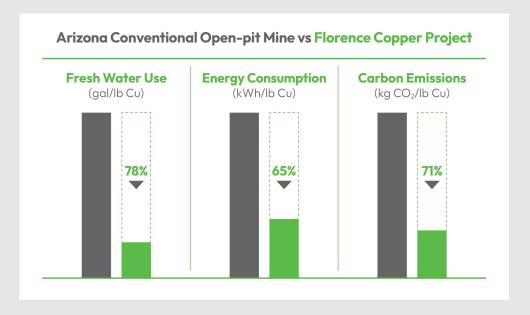
First

Cathode

Harvest



Benefits of ISCR



OTHER BENEFITS:

- Low cost
- Small environmental footprint (less than a square mile)
- Numerous site redevelopment opportunities (post closure)
- Limited land disturbance
- Low dust emissions
- No downstream freight, smelting, or refinery requirements

Florence Copper Project – A Defined Path to Production



Two Phase Development Approach

Phase 1: Production Test Facility

- The PTF consisted of a wellfield and SX/EW plant
 - 24 wells: 4 injection wells, 9 recovery wells, and 11 groundwater monitoringrelated wells
- Operation of the PTF has proven the ability to control the movement of fluid within the oxidized zone and also provided valuable information for the operation of the full-scale commercial production facility
- Results confirmed technical parameters from previous bench-scale study, including: initial leach periods, sweep efficiencies, hydraulic control of solutions
- Main recovery well produced LME Grade A copper cathode for 18 months
- Main recovery well achieved a rate of +1,100,000 lbs/year

Phase 2: Commercial Production Facility

- > Final permit from EPA pending
 - Public comment period for the permit was in Aug/Sept 2022
- First copper production expected late 2024/early 2025
- > 85 million pounds of annual copper production capacity
- > US\$1.11/lb cash costs



Florence Copper Project – Financing



Strategic Partnership with Mitsui & Co. (U.S.A.) Inc.

- Provides US\$50 million of construction financing
- Extensive permitting and technical due diligence process by Mitsui is a thirdparty endorsement of the Florence Copper project
 - Mitsui has the option to invest an <u>additional</u> US\$50 million (for total investment of US\$100 million) for a 10% joint venture interest
 - Implies project valuation of ~\$US 1 billion
 - Initial US\$50 million investment upon receipt of final UIC permit for 2.67% copper stream plus an offtake contract for 81% of the copper cathode produced during the initial years of operation
- Mitsui and Florence Copper to develop sales channels for 'green copper' in the USA, leveraging Florence's low-carbon production.

Lease financing commitment from Bank of America

Provides US\$25 million to fund SX-EW plant costs for the commercial production facility

Additional funding options

- Cashflow from Gibraltar
- Florence project-level financing (royalty or loan)
- Increase in corporate revolver (US\$30 million accordion)
- > ATM facility (US\$50 million)

Florence Financing Plan

Remaining Project
Capex
= US\$232M*

Additional Sources:

- Gibraltar Cashflow
- Florence Royalty or Debt
- RCF increase
- ATM Facility

Committed Financings: (Mitsui + BofA)

Available Liquidity: (Cash + RCF)


Florence Copper Project – Procurement



SX Modules, EW Cell Covers, Electrolyte Filters



HDPE Piping

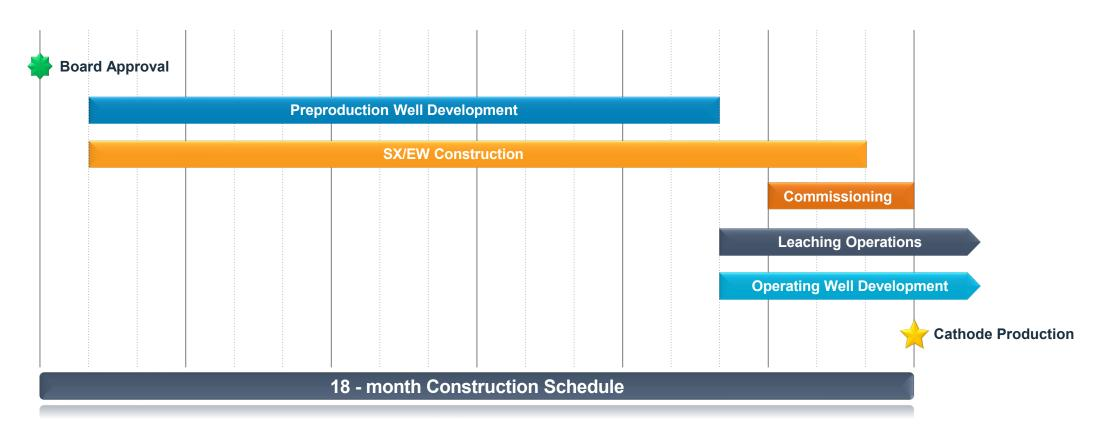


Florence Copper Project – Construction Schedule



Schedule of Key Components of Construction

- Simplified construction schedule following issuance of final UIC permit
- Detailed engineering complete
- ~US\$80 million of long-lead items already invested





Yellowhead Copper Project



Project Highlights

- Advanced stage project acquired by Taseko in 2019 for ~C\$13 million in Taseko shares
- Located in close proximity to power, rail and highway
- In January 2020, Taseko announced improved economics and new 817M tonne Reserve estimate

Technical Study Highlights (January 2020)

- Initial capital cost of C\$1.3 billion
- Pre-tax NPV8 of C\$1.3 billion
- 25-year mine life, with LOM strip ratio of 1.4:1
- Operating cost of C\$9.97 per tonne milled
- Annual production of 200M lbs copper in first 5 years, LOM average of 180M lbs
- Average annual pre-tax cash flow of C\$330M in first 5 years, LOM average of C\$270M

2023 Project Initiatives

- Advance environmental assessment review process
- Continue technical optimization and improvements
- Ongoing community engagement



LOCATION 150km NE of Kamloops, British Columbia

MINE TYPE
Open-Pit

OWNERSHIP 100%

MINE LIFE **25 Years**

MINERAL RESERVES¹

4.4 billion pounds recoverable copper; 440 koz gold; 19 Moz silver

New Prosperity Gold-Copper Project



Project Highlights

- One of the Largest Copper-Gold porphyries in the world
- ▶ Life of mine average annual production of ~540,000 gold equivalent oz
- Provincial Authorization (Environment Assessment Certificate) in place

5-year production profile

	Gold (ounces)	Copper (M lbs)
Year 1	320,000	150
Year 2	300,000	130
Year 3	325,000	130
Year 4	275,000	120
Year 5	305,000	120
Average	300,000	130

2022 Project Initiatives

Ongoing facilitated dialogue with BC Provincial Government and Tŝilhqot'in National Government



LOCATION

125 km SW of Williams Lake, British Columbia

OWNERSHIP 100%

MINE TYPE

Open-pit, 70,000 tpd mill throughput

MINE LIFE +20 Years

MINERAL RESERVES

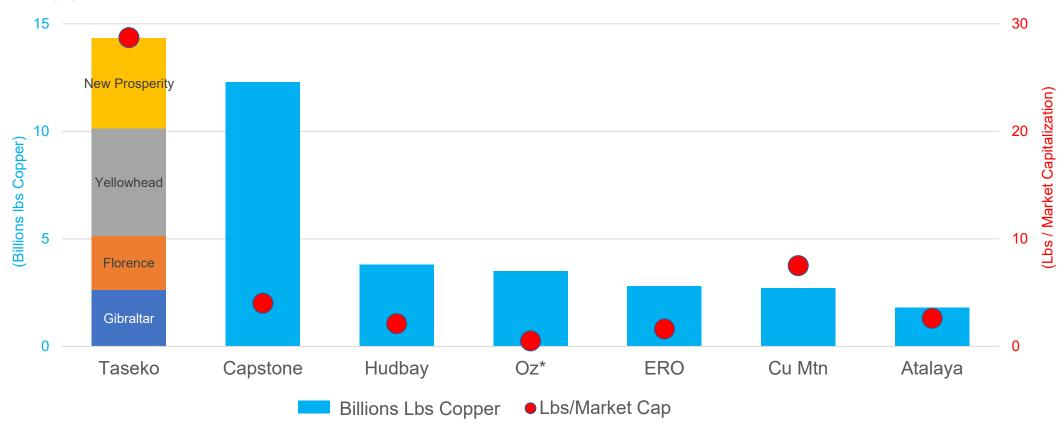
7.7 million ounces recoverable gold3.6 billion pounds recoverable copper

Taseko Copper Reserves



Significant Value in P&P Copper Reserves

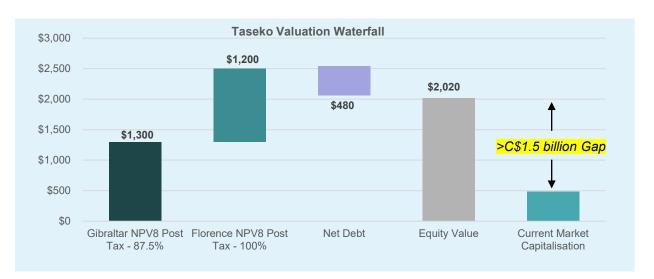
- Nearly 15 billion pounds of copper in reserves
- Including gold in reserves, over 19 billion pounds of copper equivalent



Why Invest in Taseko – The Valuation Case



- Significant gap between asset NPV and market cap
 - Based NAV for Gibraltar (at US\$3.50 cu) and Florence (US\$3.75 cu)
 - Not including Yellowhead, New Prosperity or Aley
- Near-term copper production growth:
 - Gib + Florence = pro-forma EBITDA > \$C400m (at \$3.50 copper)
- Strong balance sheet with C\$170 million of available liquidity and no maturities until 2026
- Highly levered to copper price
- Pipeline of large-scale assets in North America
- Proven operator and builder
- Industry leader in safety and environmental performance





Note: Florence NPV is based on US\$930M at an FX rate of 1.3.



Taseko

APPENDIX

Credit Profile



Substantial improvement in leverage metrics on the back of higher copper prices, Gibraltar mine plan optimization and enhanced liquidity

- Taseko maintains reasonable leverage levels and balances capital needs through a combination of debt, equity and internally generated cash flow
- Net Debt / LTM EBITDA metrics expected to improve in 2023 with increased copper production than 2022 and stable pricing
- Cash on hand of US\$121M (Dec. 31/22) expected to fund short- and medium-term capital needs
- Closed US\$50M RCF in Q4/21 further supporting credit needs
- All three rating agencies now at B3/B- after recent Moody's upgrade, with ratings upside on successful Florence development





Proactively Reducing Impact of Cu Price Volatility

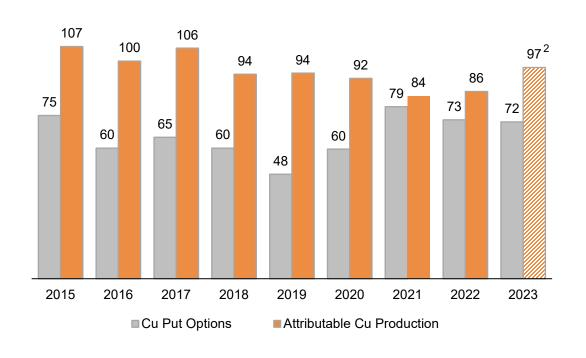


Hedging policy in place to reduce the short term impact of a decline in the price of copper

Defensive Hedging Strategy

- Taseko's hedging strategy is designed to secure a minimum price for a significant portion of their near-term production through the purchase of copper put options
 - Active hedging strategy in place since 2009
 - Maintains exposure to increases in the price of copper
 - Options maturing in 2023:
 - 72Mlbs at a floor of US\$3.75/lb & ceiling of US\$4.70/lb (January to December 2023)
- Additionally, ~80% of Gibraltar operating costs are C\$ denominated, providing a natural hedge¹ against US\$ metal price volatility

Historical Copper Hedging and Cu Production (MIbs)



2022 ESG Highlights: 360° of Value



Environment



FLORENCE COPPER PROJECT
WILL BE THE LOWEST CO₂ AND
ENERGY INTENSITY COPPER
PRODUCER IN NORTH AMERICA



GIBRALTAR MINE 2022

17,930

SHRUBS PLANTED

51,090

GRASS SEEDED

34 Hectares





BIOLOGICAL WATER
TREATMENT METHODOLOGY
TO BE INITIATED AT GIBRALTAR
MINE SITE



INITIATED PERMITTING PROCESS FOR **WATER TREATMENT PLANT** AT GIBRALTAR MINE SITE

Social

Employment

779 Employees





153

Community Engagement Events **Donations**

>\$6.9 Million

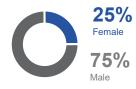
Donations and Sponsorships since 2005

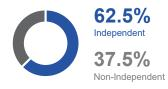
Indigenous Relations

- Participation and Cooperation Agreements
- 16 contracts, more than \$84M awarded to Indigenous owned, partnered, or joint business

Governance

8 Board Members





Sustainability

Aligned ESG Reporting with **SASB framework**



Contributions to

11 United Nations'
Sustainable
Development Goals



A Proven Team of Mine Builders and Value Creators



Senior Management



STUART MCDONALD, CPA President & CEO

Mining executive with 25 years of experience in mining, financial, corporate development and management roles. He joined Taseko as CFO in 2013 and was appointed President & CEO in 2021. Previously CFO of Quadra FNX Mining, and CFO of Yukon Zinc.



RICHARD TREMBLAY, P.Eng Senior Vice President, Operations

Professional engineer and experienced senior level executive with over 30 years in the mining industry. Strong operations background in Open Pit Mining as well as mineral Processing. Joined Taseko as General Manager, Gibraltar Mine in 2014. Previously held senior operational roles with Teck over 20 years.



BRYCE HAMMING, CFA, CPA Chief Financial Officer

Joined in 2018, with over 20 years experience in corporate finance, corporate development, treasury, tax and financial reporting oversight.

Most recently a financial adviser to Seaspan Corp., with prior roles as CFO of Northcliff Resources, and Ernst & Young LLP's mining transaction advisory group.



ROB ROTZINGER,
P.Eng
Vice President, Capital
Projects

Professional Engineer who has been employed with Taseko and predecessor companies for the past 18 years. A key participant in the \$800 million capital investment program at Gibraltar Mine, including GDP3, a \$325 million project. Responsible for execution of the Florence capital project.

Board of Directors

RON THIESSEN - CHAIRMAN

- President, CEO and Director of Northern Dynasty Minerals.
- Chartered Professional Accountant with professional experience in finance, taxation, mergers, acquisitions and re-organizations.
- CEO and Director of Hunter Dickinson Inc, a company providing management and administrative services to several publicly traded companies.

RUSSELL HALLBAUER

- Former President & CEO of Taseko Mines.
- Registered Professional Engineer with the Association of Professional Engineers of British Columbia.
- Formerly with Teck Cominco as General Manager Base Metal Joint Ventures for Teck Cominco's interests in Highland Valley Copper (Canada) and Antamina (Peru) and General Manager, Coal Operations.

KEN PICKERING

- Professional Engineer and mining executive with 45 years of experience in the natural resources industry, building and operating major mining operations in Canada, Chile, Australia. Peru and the US.
- 39 year career with BHP Billiton Base Metals, including President of Minera Escondida Ltda.

PETER MITCHELL

- Chartered Professional Accountant with over 35 years of senior financial management experience.
- Former CFO of Taseko Mines and Senior Vice President and CFO of Coeur Mining, a precious metals producer operating mines throughout North America
- Professional experience in financial planning and analysis, financial reporting, information technology, tax and compliance.

RITA MAGUIRE

- Lawyer based in Arizona and focused on water, environmental, mining and administrative law.
- Formerly Director of the Arizona Department of Water Resources, Deputy Chief of Staff for Governor of Arizona, and Oil Trading Department of Conoco-Philips.

BOB DICKINSON

- An economic geologist who has been actively involved in mineral exploration and mine development for over 45 years and was inducted into the Canadian Mining Hall of Fame in 2012.
- Founder and Chairman of Hunter Dickinson Inc.

ANU DHIR

- A co-founder and executive of ZinQ Mining, a private base metals and precious metals royalty company. Previously VP, Corp Dev at Katanga Mining.
- Graduate of the General Management Program (GMP) at Harvard Business School, she has a law degree (Juris Doctor).

Aley Niobium Project



Project Highlights

- The world's largest niobium deposit, outside the two operating mines in Brazil (site covers ~433 km²)
- "Green" rare metal metals like niobium, are the heart of green technology, such as wind turbines and electric vehicles
- Taseko acquired the project in 2007 for C\$5.4M, and after only 7 years and C\$30M spent on exploration and development work, a solid feasibility study was produced on the asset

Feasibility Study Highlights

- Pre-tax NPV8 of C\$860M, with an IRR of 17% and a 5.5 year payback. After-tax NPV8 of C\$480M, with an IRR of 14% and a 5.8 year payback
- Expected operating margin of US\$21/kg Nb, on average production of 9M kg/yr Nb (in form of FeNb)

Current Project Status

- Ongoing optimization of technical work
- Project is currently in the BC Environmental Assessment Process



LOCATION

140 km North of Mackenzie, British Columbia

MINE TYPE
Open-pit

OWNERSHIP 100%

MINE LIFE +24 Years

MINERAL RESERVES¹

84 million tonnes grading 0.50% Nb₂O₅

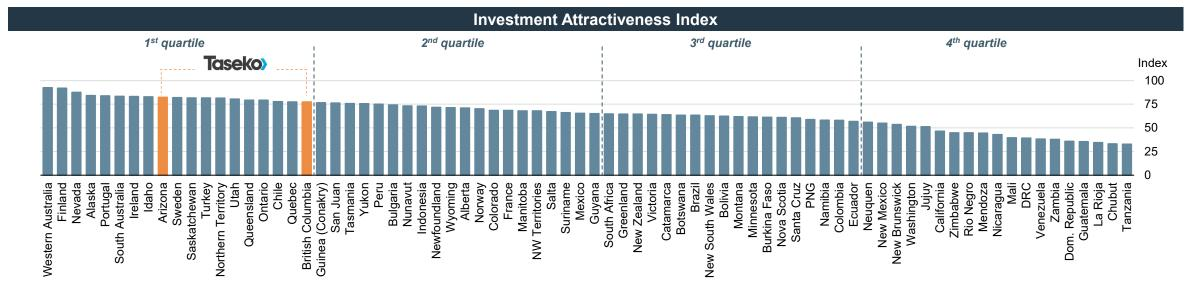
Jurisdiction Exposure – 2019 Fraser Institute

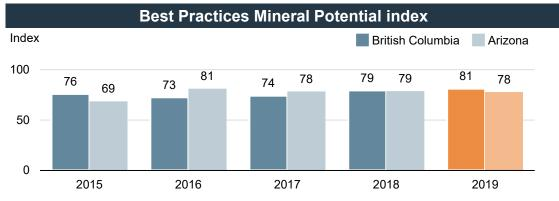


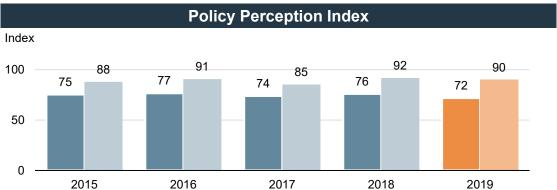
29

Taseko's exposure sits on the 1st quartile of the Fraser Institute's Investment Attractiveness Index

The Investment Attractiveness Index is a composite index that combines the Policy Perception Index and the Best Practices Mineral Potential Index, weighted as 40% and 60% respectively







Source: 2019 Fraser Institute Annual Survey of Mining Companies.

Appendix – Reserves & Resources



Gibraltar

Category	Tons	Gra	Grade		
	(millions)	Cu (%)	Mo (%)	Cu (B lbs)	
Sulphide Mineral Reserves Effective	e December	31, 2022 at a	0.15% Cu cut	-off	
Proven	491	0.26	0.008	2.5	
Probable	177	0.22	0.008	0.8	
Ore Stockpiles	8	0.18	0.007	0.0	
Total P&P Sulphide Reserves	676	0.25	0.008	3.3	
Mineral Resources Effective Decer	nber 31, 2022	at a 0.15% C	u cut-off		
Measured	827	0.25	0.007	4.2	
Indicated	355	0.23	0.007	1.6	
M&I Resources	1,182	0.24	0.007	5.8	
Inferred	78	0.22	0.004	0.3	

- 1. The resource and reserve estimation was completed under the supervision of Richard Weymark, P. Eng., MBA, Vice President, Engineering for Taseko and a Qualified Person under NI 43-101.
- Gibraltar Mineral Reserves and Mineral Resources follow CIM Definition Standards for Mineral Resources and Mineral Reserves (2014).
- 3. Sulphide Mineral Reserves are exclusive of Oxide Mineral Reserves and are contained within Mineral Resources.
- 4. Mineral Resources that are not Mineral Reserves do not have demonstrated economic viability.
- Mineral Reserves are assumed to be extracted using open pit mining methods and are based on US\$3.05/lb Cu price, \$12.00/lb Mo price, exchange rate of US\$0.80=C\$1.00, metallurgical recoveries of 85% TCu and 40% Mo for sulphide ore and 50% ASCu for oxide ore.
- The Mineral Resource has been confined by a "reasonable prospects of eventual economic extraction" pit using the following assumptions: Cu price of US\$3.50/lb, Mo price of US\$14.00/lb, exchange rate of US\$0.80=C\$1.00, metallurgical recoveries of 85% for TCu and 40% for Mo.
- 7. A tonnage factor of 12ft3/ton has been applied for rock and 15ft3/ton for overburden and fill.
- 8. Numbers may not add due to rounding.

Florence Copper

Category	Tons	Grade	Contained Metal	
	(millions)	Cu (%)	Cu (B lbs)	
Mineral Reserves Effectiv	e December 31, 20	022		
Proven	258	0.35	1.8	
Probable	63 0.40		0.5	
Total P&P Reserves	320 0.36		2.3	
Mineral Reserves Effective December 31, 2022				
Measured	292	0.34	2.0	
Indicated	71	0.39	0.6	
M&I Resources	363	0.35	2.5	
Inferred	42	0.32	0.3	

- 1. The resource and reserve estimation was completed under the supervision of Richard Weymark, P. Eng., MBA, Vice President, Engineering for Taseko and a Qualified Person under NI 43-101.
- 2. Florence Mineral Reserves and Mineral Resources follow CIM Definition Standards for Mineral Resources and Mineral Reserves (2014).
- 3. Mineral Reserves are contained within Mineral Resources.
- Mineral Resources that are not Mineral Reserves do not have demonstrated economic viability.
- 5. Mineral Reserves are assumed to be extracted using ISCR extraction methods using the following assumptions: \$3.05 Cu price, \$31,600/acre for core hole abandonment, \$240,400/acre for cultural mitigations in identified Cultural Sites, \$149,600 + \$263/foot well drilling costs, \$160/ton acid cost, \$45.30/ton acid applied for well field operating costs, 1.2% surface losses, \$0.10/lb Cu for electrowinning cost, \$0.12/lb Cu G&A cost, \$0.69/ton reclamation cost, \$0.02/lb Cu shipping cost, 7% NSR royalties on ALSD land, 3% NSR royalties on freehold land, and 2.5% royalties on net profit.
- 6. Mineral Resources are confined to the Oxide and Transition zones inside a "reasonable prospects of eventual economic extraction" boundary assuming ISCR extraction methods using the following assumptions: \$3.50 Cu price, \$31,600/acre for core hole abandonment, \$240,400/acre for cultural mitigations in identified Cultural Sites, \$149,600 + \$263/foot well drilling costs, \$160/ton acid cost, \$45.30/ton acid applied for well field operating costs, 1.2% surface losses, \$0.10/lb Cu for electrowinning cost, \$0.12/lb Cu G&A cost, \$0.69/ton reclamation cost, \$0.02/lb Cu shipping cost, 7% NSR royalties on ALSD land, 3% NSR royalties on freehold land, and 2.5% royalties on net profit.
- 7. Mineral Reserves and Mineral Resources are reported without a cut-off grade to reflect the nature of the ISCR extraction method proposed.
- Tonnage factors of 13.5 ft3/ton and 13.13 ft3/ton have been applied corresponding to 8% porosity in the upper oxide zone and 5% porosity in the lower oxide and transition zones.
- 9. Numbers may not add due to rounding.

Appendix – Reserves & Resources



Yellowhead

Category	Tonnes	Grade			Contained Copper
	(millions)	Cu (%)	Au (g/t)	Ag (g/t)	(B lbs)
Mineral Reserves Effective Dec	ember 31, 20)19 at a 0.1	7% Cu cut	-off	
Proven	458	0.29	0.031	1.3	2.9
Probable	359	0.26	0.028	1.2	2.1
Total P&P Reserves	817	0.28	0.030	1.3	5.0
Mineral Resources Effective De	ecember 31,	2019 at a 0	.15% Cu cı	ut-off	
Measured	561	0.27	0.029	1.2	3.3
Indicated	730	0.24	0.027	1.2	3.8
Total M&I Resources	1,292	0.25	0.028	1.2	7.1
Inferred	109	0.24	0.026	1.2	0.6

- 1. The resource and reserve estimation was completed under the supervision of Richard Weymark, P. Eng., MBA, Vice President, Engineering for Taseko and a Qualified Person under NI 43-101.
- 2. Yellowhead Mineral Reserves and Mineral Resources follow CIM Definition Standards for Mineral Resources and Mineral Reserves (2014).
- Mineral Reserves are contained within Mineral Resources.
- 4. Mineral Resources that are not Mineral Reserves do not have demonstrated economic viability.
- Mineral Reserves are assumed to be extracted using open pit mining methods and are based on US\$2.40/lb Cu price, US\$1000/oz Au price, US\$13.50/oz Ag price, exchange rate of US\$0.80=C\$1.00, metallurgical recoveries of 90% Cu, 56% Au and 59% Ag.
- 6. The Mineral Resource has been confined by a "reasonable prospects of eventual economic extraction" pit using the following assumptions: US\$3.25/lb Cu price, US\$1300/oz Au price, US\$17.00/oz Ag price, exchange rate of US\$0.80=C\$1.00, metallurgical recoveries of 89% Cu, 55% Au and 59% Ag at a 0.15% Cu cut-off grade, processing and G&A costs of C\$5.25/t, pit rim mining costs of C\$1.86/t with a bench increment of C\$0.029/t and pit slopes between 30-40 degrees.
- 7. Densities were modeled based on modeled lithologies and range from 2.71 t/m³ to 2.85 t/m³ except for overburden which uses a density of 2.20 t/m³.
- 8. Numbers may not add due to rounding.

Aley

Category	Tonnes (millions)	Grade	Contained Metal	
	(millions)	Nb ₂ 0 ₅ (%)	Nb (M kg)	
Mineral Reserves Effective Sep	tember 15, 2014	at a 0.30% Nb₂O	₅ cut-off	
Proven	44	0.52	160	
Probable	40	0.48	131	
Total P&P Reserves	84	0.50	291	
Mineral Resources Effective Se	ptember 15, 201	4 at a 0.20% Nb ₂	O₅ cut-off	
Measured	113	0.41	323	
Indicated	173	0.35	424	
Total M&I Resources	286	0.37	747	
Inferred	144	0.32	323	

- The resource and reserve estimation was completed under the supervision of Scott Jones, P. Eng., former Vice President, Engineering for Taseko and a Qualified Person under NI 43-101.
- Aley Mineral Reserves and Mineral Resources follow CIM Definition Standards for Mineral Resources and Mineral Reserves (2014).
- 3. Mineral Reserves are contained within Mineral Resources.
- 4. Mineral Resources that are not Mineral Reserves do not have demonstrated economic viability.
- Mineral Reserves are assumed to be extracted using open pit mining methods and are based on US\$45.00/kg
 Nb price, exchange rate of US\$0.90=C\$1.00, metallurgical recoveries of 65.4%, total operating costs of \$55.79
 per tonne milled.
- 6. The Mineral Resource has been confined by a "reasonable prospects of eventual economic extraction" pit using the following assumptions: US\$50.00/kg Nb price, exchange rate of US\$0.80=C\$1.00, metallurgical recovery of 67% Nb, operating cost of \$57.00 per tonne milled and pit slopes of 45 degrees.
- Densities were modeled based on modeled lithologies and range from 2.88 t/m³ to 2.90 t/m³ except for overburden which uses a density of 2.0 t/m³.
- 8. Numbers may not add due to rounding.

Appendix – Reserves & Resources



New Prosperity

Category	Gra Tonnes		ade	Containe	ed Metal
	(millions)	Au (g/t)	Cu (%)	Au (M oz)	Cu (B lb)
Mineral Reserves Effective	November 2	2, 2009 at a (C\$5.50 NSR/	t cut-off	
Proven	481	0.46	0.26	7.1	2.8
Probable	350	0.35	0.18	3.9	1.4
Total P&P Reserves	831	0.41	0.23	11.0	4.2
Mineral Resources Effective	ve November	· 2, 2009 at 0).14% Cu cu	t-off	
Measured	547	0.46	0.27	8.1	3.3
Indicated	463	0.34	0.21	5.1	2.1
Total M&I Resources	1,010	0.41	0.24	13.3	5.3

^{1.} The resource and reserve estimation was completed under the supervision of Scott Jones, P. Eng., former Vice President, Engineering for Taseko and a Qualified Person under NI 43-101.

^{2.} New Prosperity Mineral Reserves are contained within Mineral Resources.

^{3.} Mineral Resources that are not Mineral Reserves do not have demonstrated economic viability.

^{4.} Mineral Reserves are assumed to be extracted using open pit mining methods and are based on US\$1.25/lb Cu price, US\$500/oz Au price, exchange rate of US\$0.74=C\$1.00, mining cost of C\$1.20/t plus a bench increment of \$0.03/t mined, Milling and G&A cost of \$4.20/t milled and metallurgical recoveries of 90% Cu and 70% Au.

^{5.} Numbers may not add due to rounding.

^{6.} Readers are cautioned that the Prosperity Technical Report has not been updated since 2009 and accordingly, caution needs to be advised when assessing its conclusions in light of current operating and capital costs, appropriate technologies, metals price outlooks, and like matters.

Appendix – NI 43-101 Compliance



- Unless stated otherwise, Taseko Mines Limited (the "Company") has prepared the technical information in this presentation including Mineral Reserve and Mineral Resource estimates ("Technical Information") based on information contained in the technical reports, news releases and Annual Information Form (collectively the "Disclosure Documents") available under the Company's profile on SEDAR at www.sedar.com. Each Disclosure Document was prepared by or under the supervision of a qualified person ("Qualified Person") as defined in National Instrument 43-101 Standards of Disclosure for Mineral Projects of the Canadian Securities Administrators ("NI 43-101"). For readers to fully understand the information in this presentation, they should read the technical reports identified below in their entirety, including all qualifications, assumptions, and exclusions that relate to the information set out in this presentation which qualifies the Technical Information. The Disclosure Documents and this presentation are each intended to be read as a whole, and sections should not be read or relied upon out of context. The Technical Information is subject to the assumptions and qualifications contained in the Disclosure Documents.
- Mineral Reserve and Mineral Resource estimates are shown on a 100 percent basis for each project. The Measured and Indicated Resource Estimates are inclusive of those Mineral Resources that have been converted to Mineral Reserves. All estimates are current as of their stated effective date in their corresponding technical reports with the exception of those for the Gibraltar Mine which reflect mining depletion since the effective date as documented in the Company's most recent Annual Information Form. Estimates for all projects are prepared by or under the supervision of a Qualified Person as defined in NI 43-101. Mineral Reserve and Mineral Resource estimates for all projects have been calculated using metal prices, foreign exchange, recoveries, and costs as stated in their respective technical reports.
- For further Technical Information on the Company's properties, refer to the following technical reports, each of which is available on the Company's SEDAR profile at www.sedar.com.
- Gibraltar Mine: technical report entitled "Technical Report on the Mineral Reserve Update at the Gibraltar Mine, British Columbia, Canada" issued March 30, 2022 with an effective date of March 15, 2022 prepared under the supervision of Richard Weymark, P. Eng., MBA.
- Florence Copper Project: technical report entitled "NI 43-101 Technical Report, Florence Copper Project, Pinal County, Arizona" issued March 30, 2023 with an effective date of March 15, 2023 prepared under the supervision of Richard Tremblay, P.Eng., MBA, Richard Weymark, P. Eng., MBA, and Robert Rotzinger, P.Eng.
- Yellowhead Project: technical report entitled "Technical Report on the Mineral Reserve Update at the Yellowhead Copper Project, British Columbia, Canada" issued January 16, 2020 with an effective date of January 16, 2020 prepared under the supervision of Richard Weymark, P. Eng., MBA.
- Aley Project: technical report entitled "Technical Report on Mineral Reserves at the Aley Project, British Columbia, Canada" issued October 30, 2014 with an effective date of September 15, 2014, as amended and restated December 4, 2017 prepared under the supervision of Scott Jones, P.Eng., Keith Merriam, P.Eng., Greg Yelland, P.Eng., Robert Rotzinger, P.Eng., and Ronald G. Simpson, P.Geo.
- New Prosperity Project: technical report entitled "Technical Report on the 344 Million Tonne Increase in Mineral Reserves at the Prosperity Gold-Copper Project, British Columbia, Canada" issued December 17, 2009 with an effective date of November 2, 2009 prepared under the supervision of Scott Jones, P.Eng. Readers are cautioned that the Prosperity Technical Report has not been updated since 2009 and accordingly, caution needs to be advised when assessing its conclusions in light of current operating and capital costs, appropriate technologies, metals price outlooks, and like matters.

